

ADDENDUM NO.: 1

Description: DASNY Time and Attendance

Application

Solicitation #: 2116859

EOI Due Date: Friday, January 31, 2025 at 2:30 PM

Specifics of the Addendum: Change to the Bid Opening Due Date and Time.

The Bid Opening Due Date has been changed to January 31, 2025 at 2:30 PM.

BIDDING REQUIREMENTS for PURCHASING NOTICE AND INFORMATION FOR BIDDERS

Attachment A: Bid Breakdown & Schedule

Bidder:		

DASNY Contact: Nicole White - nwhite@dasny.org

Services/Product Required By: May 1, 2024

Description: Furnish, Deliver and Install Audio and Video Equipment

Bid Open Location: DASNY, Corporate Headquarters, 515 Broadway, Albany, NY

12207 Bid Open Date and Time: January 25, 2024 at 2:30 p.m.

Item No.	Manufacturer	Make/Model	Description	QTY	UOM	Unit Price	Extended Price
1	V11H919520	Epson	BrightLink Pro 1485Fi Interactive - 3LCD projector - Wi-Fi/LAN	6	EA	\$	\$
2	PT-VMZ61U7	Panasonic	LCD Projector - LAN	6	EA	\$	\$
3	SYSAUW	Chief	Universal Suspended Ceiling Projector System - White	6	EA	\$	\$
4	88147F	Da-Lite	Advantage Series Projection Screen - Ceiling-Recessed Screen with Plenum- Rated Case and Trim - 92" Screen	6	EA	\$	\$
5	25940T	Da-Lite	IDEA Series Screen - Dry Erase Projection Screen for use with Interactive Projectors - 100" Screen	6	EA	\$	\$
6	MXA710W-2FT	Shure	Microflex Advance MXA710 - Microphone	6	EA	\$	\$
7	MXA920W-S	Shure	MXA920 24" Ceiling Array Microphone - White	12	EA	\$	\$
8	SW-100-08P	Luxul	8PT POE+ GBIT Compact Switch	6	EA	\$	\$
9	PATR313V2	AVer	TR313V2 - Network Surveillance Camera - TAA Compliant	6	EA	\$	\$
10	PTMLTCM01	AVer	Camera Mount	6	EA	\$	\$
11	PTDIN8PT1	AVer	Serial Cable - 8 Pin DIN to DB-9	6	EA	\$	\$
12	1213F D15A1000	Belden	GigaFlex 1200 - Bulk Cable - 1000 ft - Blue	6,000	EA	\$	\$
13	18-2C-P-WHT	LIBERTY	18AWG 2 Conductor Plenum Cable	3,000	EA	\$	\$
14	22-2C-PSH-WHT	LIBERTY	18AWG Audio/Control White	1,200	EA	\$	\$
15	56783	C2G	6ft 4K HDMI Cable with Ethernet - High Speed HDMI Cable - 4K 60Hz	18	EA	\$	\$

INFORMATION FOR BIDDERS Page 10

BIDDING REQUIREMENTS for PURCHASING

NOTICE AND INFORMATION FOR BIDDERS

						•	
16	56784	C2G	10ft 4K HDMI Cable with Ethernet - High Speed HDMI Cable - 4K 60Hz	6	EA	\$	\$
17	50612	C2G	15ft 4K High Speed HDMI Cable with Ethernet - HDMI to HDMI 2.0 - M/M	6	EA	\$	\$
18	03983	C2G	6ft Cat6 Snagless Unshielded (UTP) Ethernet Cable - Cat6 Network Patch Cable - Black	30	EA	\$	\$
19	28832	C2G	6ft USB C to USB SuperSpeed Cable - USB C to USB A - 5Gbps - M/M - Black	6	EA	\$	\$
20	28102	C2G	6.6ft USB A to USB B Cable - USB A to B Cable - USB 2.0 - Black - M/M	6	EA	\$	\$
21	TBD by Bidder	Custom	Mics. Wire, Cables, Plates/Panels & Connectors		LS	\$	\$
22	60-1271-13	EXTRON	HDMI Over CAT5 Extender RX	12	EA	\$	\$
23	60-1271-12	EXTRON	HDMI Over CAT5 Extender TX	12	EA	\$	\$
24	60-1493-21	EXTRON	DXP 44 HD 4K PLUS 4X4 HDMI	6	EA	\$	\$
25	60-1432-01	EXTRON	IPCP PRO 360	6	EA	\$	\$
26	60-952-02	EXTRON	USB 2-INPUT	6	EA	\$	\$
27	60-1563-02	EXTRON	7IN Wall Mount TouchLink PRO	6	EA	\$	\$
28	SPA2-60	QSC	2 Channel 60W Amplifier	6	EA	\$	\$
29	AD-C6T-LP	QSC	AcousticDesign 6.5" 2- Way Low Profile Recessed Ceiling Speaker - White	24	EA	\$	\$
30	UE3315A	ATEN	UE3315A - USB Extension Cable - USB Type A to USB Type A - 49 ft	24	EA	\$	\$
31	507143	Sennheiser	XS WIRELESS XSW 2- 835-A - XS Wireless 2 Vocal Set - Wireless Microphone System	6	EA	\$	\$
32	507122	Sennheiser	XS WIRELESS 2 XSW2- ME2-A - Wireless Microphone System	6	EA	\$	\$
33	TESIRAFORT DAN VT	BIAMP	Tesira Fixed I/O DSP Analog	6	EA	\$	\$
34	SW-100-04P 290	Luxul	4-Port Unmanaged PoE+ Switch - Wireless Access Point	6	EA	\$	\$
35	55115- CHCHBE21D800270 1T	Spectrum	LINK - Lectern - Rectangular - Wild Cherry	6	EA	\$	\$
36	WM220AUS	Chief	Short Throw Projector Dual Stud Wall Mount Kit - Silver	6	EA	\$	\$

BIDDING REQUIREMENTS for PURCHASING

NOTICE AND INFORMATION FOR BIDDERS

37	TBD by Bidder	TBD by Bidder	24" Touch Screen	6	EA	\$ \$
			Monitor			
38			Installation		LS	\$ \$

*If bidding or proposing commodities other than those specified, the bidder must in every instance give all information required in Section 2.0 (B) of the Notice and Information for Bidders. Products will only be considered if proof of comparability is provided to DASNY in writing. A determination that a commodity or product is an "or equal" will be determined by DASNY in its sole and absolute discretion and any such determination will be final.

INSTALLATION LABOR (if required)

LABOR TO INSTALL	
Estimated No. of Hours	
Hourly Rate (Prevailing Wage rates are required for this work)	
Total Materials/Equipment/Commodities:	
Total Installation:	
TOTAL BID	

INFORMATION FOR BIDDERS Page 12

BIDDING REQUIREMENTS for PURCHASING NOTICE AND INFORMATION FOR BIDDERS

(The below questions 1) and 2) need only be answered if the above total bid is for one million dollars or more)

 Does your firm anticipate the use of subcontractors and outside suppliers specific to this procurement? Yes No
2. Does your firm anticipate the creation of employment opportunities arising from this procurement? Yes No
(The below information must be completed for all bids.)
Identify all subcontractors, if any:
STATE, PROVINCE FOR FOREIGN COUNTRY THAT YOUR FIRM'S PRINCIPAL PLACE OF BUSINESS IS LOCATED:
ADDRESS OF FACTORY OR PLANT WHERE ITEMS ARE MANUFACTURED AND/OR ASSEMBLED (Attach additional sheet(s) if more than one manufacturer):
BIDDER (FIRM NAME)
SIGNATURE
NAME (TYPE/PRINTED)
TITLE
E-MAIL ADDRESS
DATE

INFORMATION FOR BIDDERS Page 13

GUTTMAN COMMUNITY COLLEGE 50 WEST 40TH STREET, NEW YORK, NY 10018

SHEET INDEX					
SHEET NO.	ISSUE LOG	ROOM	DRAWING DESCRIPTION		
ISSUE FOR REVIEW 06.19.23					
AV-101			COVER PAGE		
AV-102			CABLE & RESPONSIBILITY SCHEDULE, GENERAL NOTES & SYMBOLS LEGENDS & JUNCTION BOX SCHEDULE		
AV-501		ROOM 501 & 510 NEW SYSTEM (TYPICAL OF 2)	AV SIGNAL FLOW		

TITLE:			
	COVE	R PAGE	
CLIENT:			
PROJECT#			
MGR: DRWN:		ENGR: SCALE:	
PUBLISHED ON:		SCALE: AS NOTE)
VERSION:			
	AV-	101	
14	ı	ı 15	

GENERAL ELECTRICAL NOTES

- BOX MOUNTING HEIGHTS ARE TO CENTER OF BOX.
- BOX MOUNTING DEPTHS ARE TO FACE OF BOX. P = PROTRUDING R = FLUSH S = SURFACE.
- ALL BOXES AND CONDUIT IN WALLS AND CEILINGS SHALL BE FLUSH MOUNTED OR CONCEALED U.O.N. BOXES AND CONDUIT ON EXISTING WALLS AND CEILINGS MAY BE SURFACE MOUNTED UNLESS OTHERWISE NOTED.
- VERIFY ALL STANDARD HEIGHTS WITH PREVAILING CONDITIONS AT JOBSITE.
- THESE DRAWINGS ARE FOR REQUIREMENTS REFERENCE ONLY. NOT FOR CONSTRUCTION. COORDINATE WITH ARCHITECT FOR ALL DEVICE LOCATIONS.
- 6. SUPPLY AND INSTALLATION OF ALL CONDUIT, POWER CIRCUITS, BACK BOXES, ELECTRICAL DEVICES, ELECTRICAL WIRING IS TO BE PROVIDED BY THE PROJECT DIVISION 16 CONTRACTOR UNLESS NOTED OTHERWISE.
- ALL CONDUIT SHALL BE STEEL (EMT OR RIGID). ALUMINUM, FIBERGLASS, OR PVC NOT
- ACCEPTABLE. FLEX CONDUIT SHALL NOT BE CONSIDERED ACCEPTABLE.

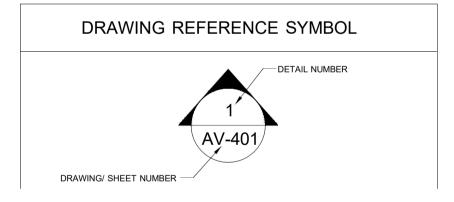
 8. E.C. SHALL INSTALL NYLON ROPE IN ALL CONDUITS FOR WIRING SPECIFIED IN DIVISION 11, AND CONDUIT SHALL BE DEBURRED, CLEANED, CAPPED, CONDUIT STUB-OUTS, JUNCTION BOXES, AND OUTLETS SHALL BE SUITABLY LABELED FOR IDENTIFICATION OF FUNCTION, J-BOX # AND/OR CONDUIT NUMBER
- E.C. TO PROVIDE BLANK COVER PLATES FOR ALL JUNCTION BOXES.
- 10. E.C. SHALL INSTALL INTERMEDIATE PULL BOXES IN CONDUITS FOR EVERY 180° TOTAL OF 11. E.C. SHALL INSTALL INTERMEDIATE PULL BOXES IN CONDUITS FOR EVERY 100 RUNNING
- FEET OF CONDUIT. 12. INTERMEDIATE PULL BOXES SHALL BE 12"x12"x4", MINIMUM IF ANY CONDUIT ENTRY IS 1-1/4"
- 13. INTERMEDIATE PULL BOXES SHALL BE 4-11/16" SQUARE x 3 1/2" DEEP IF ALL CONDUIT
- ENTRIES ARE 1" OR LESS
- 14. ALL 120 VOLT WIRE, DEVICES, AND CONNECTIONS BY E.C.
- 15. ALL LOW VOLTAGE A/V SYSTEM DEVICES, AND CONNECTIONS BY A/V SYSTEM (SUB)CONTRACTOR.
- 16. ALL GANG-BOXES SHALL BE 3 1/2" DEEP, MINIMUM, SINGLE PIECE CONSTRUCTION.
- MODULAR BOXES ARE NOT ACCEPTABLE.

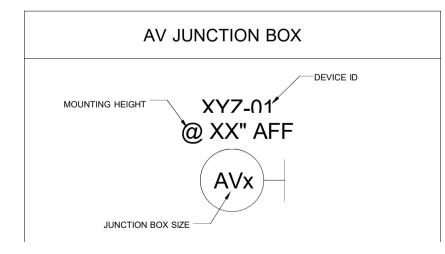
 17. FLUSH OR RECESS MOUNTED 1 & 2-GANG BOXES SHALL BE 4-11/16" SQUARE x 3 1/2" DEEP BOX WITH APPROPRIATE PLASTER RING EXTENSION U.O.N.
- 18. PROVIDE ALL CONDUIT, J-BOXES, NEMA OR CUSTOM ENCLOSURES, FLOOR BOXES, LOUDSPEAKER ENCLOSURES, POWER CIRCUITS, POWER WIRE AND POWER CONNECTIONS UNDER THIS SECTION. DEVICE PLATES AND CONNECTOR PANELS SHALL BE PROVIDED **UNDER DIVISION 11.**
- 19. ALL BOXES AND CONDUIT IN WALLS AND CEILINGS SHALL BE FLUSH MOUNTED OR CONCEALED. BOXES AND CONDUIT ON EXISTING WALLS AND CEILINGS MAY BE SURFACE MOUNTED UNLESS OTHERWISE NOTED.
- 20. SUPPORT ALL LOUDSPEAKER ENCLOSURES FROM STRUCTURE RATHER THAN FROM
- 21. ALL WIRING SHALL BE IN CONDUIT UNLESS OTHERWISE NOTED. ALL DEVICES CONNECTED WITH MINIMUM 3/4°C.
- 22. REFER TO ARCHITECTURAL ELEVATIONS AND CEILING PLANS FOR EXACT PLACEMENT OF
- FINISHES WITH DESIGN ARCHITECT.
 23. FLOOR PLANS ARE FINAL AUTHORITY OF DEVICE QUANTITIES WHICH ARE SUBJECT TO
- REVISION PROVIDING PROPER NOTICE.
- 24. WHERE NO BACKBOX IS REQUIRED PLEASE REFERENCE THE MANUFACTURER'S INSTALLATION DETAIL FOR ROUGH-IN AND CONDUIT TERMINATION.
- 25. WHERE EXACT DIMENSIONS ARE NOT CALLED OUT, THE LOCATION OF EQUIPMENT, JUNCTION BOXES, OUTLETS, WIRE WAYS, PANELS, ETC., ARE TO BE IDENTIFIED ON COORDINATION DRAWINGS FOR REVIEW ACCORDING TO PROJECT GENERAL CONDITIONS.
- 26. PROVIDE TEMPORARY LABELING DESCRIBING BOXES 27. CONCEAL CONDUIT CONNECTIONS TO JUNCTION BOXES MOUNTED IN PUBLIC AREAS.
- WHERE BOXES ARE SURFACE MOUNTED, CONDUIT SHALL ENTER FROM THE REAR OF THE
- 28. REFER TO FLOOR PLANS AND CONDUIT RISER DIAGRAMS FOR CONDUIT SIZING AND INTERCONNECTION OF VARIOUS DEVICES.
- 29. CONSTANT VOLTAGE LOUDSPEAKER CABLE SHALL BE ROUTED IN CONDUIT WHEN
- EXPOSED, INACCESSIBLE OR AS REQUIRED BY SITE CONDITIONS.
 30. CONDUIT RUN IN SLABS SHALL HAVE A PULL BOX LOCATED FOR EACH 180 DEGREE BEND.
- 31. FOR EVERY 100 FEET OF STRAIGHT EMPTY CONDUIT, THERE SHALL BE A MINIMUM OF ONE
- PULL BOX, AND AN ACCESSIBLE PULL BOX FOR MORE THAN TWO 90 DEGREE BENDS IN A CONDUIT RUN. 32. THE DRAWINGS INDICATE ONE ROUTING METHOD FOR THE CONDUITS. MINOR CHANGES
- MAY BE MADE TO CONDUIT SYSTEM TO ACCOMMODATE SITE CONDITIONS OR SIMPLIFY INSTALLATION AS LONG AS ADEQUATE SIZING IS MAINTAINED AND THE SYSTEM INSTALLER AND ARCHITECT APPROVE THE COORDINATION DRAWINGS SUBMITTED FOR REVIEW.
- 33. E.C. TO PROVIDE CABLE PROTECTION BUSHINGS ON ALL BOXES AND CONDUIT STUB-OUTS.
 35. POWER JUNCTION BOX. SURFACE MOUNT AT 96" A.F.F. PROVIDE 20A CIRCUITS WITH
- DEDICATED NEUTRALS AND OVERSIZED GROUND BACK TO PANEL "AV". LEAVE CIRCUIT TAIL AT 20' LENGTH FOR TERMINATION TO "AV", "TV", "ER" TYPE RACKS
 36. MOUNT DISPLAYS AS INDICATED ON DRAWINGS. COORDINATE EXACT LOCATIONS AND
- MOUNTING WITH ARCHITECT.
- 37. PROJECTION SCREEN BACKBOX PROVIDED BY A/V AND INSTALLED BY DIVISION 16. PROVIDE GANG BOX CONNECTIONS FOR LOW-VOLTAGE CONTROL AND MOTOR POWER FROM NEAREST POWER PANEL. SCREENS TO BE CONTROLLED BY A/V.
- 38. L/V CONTRACTOR TO PULL, TERMINATE, AND TEST ALL RISER AND DISTRIBUTION CABLING INCLUDING FIBER, AND NETWORK CATEGORY CABLES.

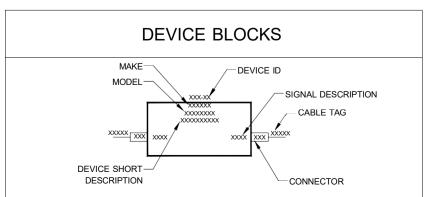
CABLE SCHEDULE

CABLE SCHEDOLE					
WIRE# PREFIX	SIGNAL TYPE				
CAT	SHIELDED CAT6				
CAT	CAT6				
USB	USB				
V	VIDEO				
Α	AUDIO				
S	AUDIO - SPK				
ANT	ANTENNA				
C/CN	CONTROL/CRESNET/RELAY				
Р	POWER				
FBR	FIBER				
Т	TFI F				

RESPONSIBILITY SCHEDULE SUPPLIED BY: INSTALLED BY: CEILING MOUNTED EQUIPMENT EQUIPMENT HARD POINTS: PROJECTION SCREENS PROJECTOR/DISPLAY MOUNTS PROJECTOR/DISPLAY WALL MOUNTED EQUIPMENT ALL SPECIFIED BLOCKING FLAT PANEL MOUNTS: FLAT PANEL DISPLAYS PROGRAM SPEAKERS PROJECTION SCREENS ELECTRICAL (FOR AV USE) ALL AV ELECTRICAL OUTLETS AND JUNCTION BOXES AV ELECTRICAL CONDUITS & PULL STRINGS FLOOR BOX AND ACCESSORIES AV LOW VOLTAGE CABLES ALL AV CONNECTORS: ALL AV WALL PLATES: VOICE & DATA NETWORK (FOR AV USE) ALL TELECOMMUNICATION PLATES: IP/NETWORK CONFIGURATION FOR AV CONTROL: IP/NETWORK CONFIGURATION FOR VIDEO CONFERENCING VolP/SIP CONFIGURATION FOR AUDIO CONFERENCING POTS/ANALOG TELEPHONE SERVICE & TERMINATION WIRELESS ACCESS POINT FOR AV: LIGHTING DIMMING SYSTEMS LIGHTING DIMMING EQUIPMENT LIGHTING DIMMING LVC FOR AV INTERFACE LIGHTING DIMMING LVC PROGRAMMED MOTORIZED DRAPES/SHADES DRAPERY/SHADE MOTOR: DRAPERY/SHADE MOTOR LVC: DRAPERY/SHADE MOTOR LVC CABLE TERMINATE PERMANENT FURNISHINGS MILLWORK/TABLE PENETRATIONS & MODIFICATIONS







SYMBOL LEGEND AND JBOX SCHEDULE

- **QUAD POWER OUTLET @ FINISHED CEILING**
- DUPLEX POWER OUTLET @ FINISHED CEILING
- DATA NETWORK/TELEPHONE DROP @ FINISHED CEILING
- DATA NETWORK DROP @ FINISHED CEILING
- DATA TELEPHONE DROP @ FINISHED CEILING

- ▼ FLOOR MOUNTED DATA NETWORK/TELEPHONE DROP, REFER TO DWGS FOR QTY
- ▼ FLOOR MOUNTED DATA NETWORK DROP, REFER TO DWGS FOR QTY
- FLOOR MOUNTED DATA TELEPHONE DROP, REFER TO DWGS FOR QTY
- FB FLOOR BOX
- FC FLOOR CORE
- ₩ WALL MOUNTED QUAD OUTLET, REFER TO DWGS FOR HEIGHT
- WALL MOUNTED DUPLEX OUTLET, REFER TO DWGS FOR HEIGHT
- WALL MOUNTED SIMPLEX OUTLET, REFER TO DWGS FOR HEIGHT
- WALL MOUNTED DATA NETWORK/TELEPHONE DROP, REFER TO DWGS FOR QTY
- ¥ WALL MOUNTED DATA NETWORK DROP, REFER TO DWGS FOR QTY
- WALL MOUNTED DATA TELEPHONE DROP, REFER TO DWGS FOR QTY
- PULL AREA @ CEILING; REFER DRAWING FOR DETAIL
- MICROPHONE @ CEILING; REFER DRAWING FOR DETAIL
- SPEAKER @ CEILING; REFER DRAWING FOR DETAIL
- $_{\text{AVM}}$ #G (# = 1~6) JUNCTION BOX @ WALL; REFER DRAWING FOR DETAIL
- #G (# = 1~6) JUNCTION BOX FOR DISPLAY @ WALL; REFER DRAWING FOR DETAIL
- #G (# = 1~6) JUNCTION BOX FOR CAMERA @ WALL; REFER DRAWING FOR DETAIL
- #G (# = 1~6) JUNCTION BOX FOR SPEAKER @ WALL;
- REFER DRAWING FOR DETAIL
- #G (# = 1~6) JUNCTION BOX FOR BUTTON PANEL @ WALL; REFER DRAWING FOR DETAIL
- #G (# = 1~6) JUNCTION BOX FOR TOUCH PANEL @ WALL;
- REFER DRAWING FOR DETAIL
- #G (# = 1~6) JUNCTION BOX FOR ANTENNA @ WALL; REFER DRAWING FOR DETAIL
- #G (# = 1~6) JUNCTION BOX FOR EQUIPMENT RACK @ WALL; REFER DRÁWING FOR DETAIL
- WB- WALL BOX; REFER DRAWING FOR DETAIL
- (WP)- WALL PLATE; REFER DRAWING FOR DETAIL
- (P)- CUSTOM WALL PLATE; REFER DRAWING FOR DETAIL

CONNECTORS

RJ45 LAN	USBA USB	XLR MIC
RJ45S SHIELDED LAN	USBB USB	DKS SPEAKON
HDMI HDMI	miroB USB	SCREW SPK
DP DISPLAY PORT	miniB USB	DB9 CONTROL
MDP MINI DISPLAY PORT	LIT LIGHTNING	PHX VDC
DVI DVI	USBC USB	DC VDC
DVII DVI	3.5MM AUDIO	IEC VAC
DVID DVI	PHX AUDIO	FC FIBER
HD15 VGA	XLR AUDIO	LC FIBER
F CATV	RCA AUDIO	SC FIBER
BNC ANTENNA	TOSLINK AUDIO	

CABLE & RESPONSIBILITY SCHEDULE, GENERAL NOTES & SYMBOLS LEGENDS & JUNCTION BOX SCHEDULE CLIENT: ROJECT# SCALE: AS NOTED VERSION:

14

AV-102

